









1 - 888 - 900 - 9885 | info@csc-led.com www.csc-led.com

CALLING ALL DISTRIBUTORS

Sign up for an account on our **Online Distributor Portal**

DON'T HAVE AN ACCOUNT?

Signing up is quick and easy!

- 1 Visit www.csc-led.com
- Click "Sign Up" in the top right corner
- Receive your approval email from our team within 24 hours

DISTRIBUTOR PORTAL PERKS



FREE nationwide shipping on all orders over \$250**



Place your orders from anywhere, at any time, on any device



Receive a 2% discount on every order placed through our online portal



View order details, tracking numbers, previous orders, and more



View live inventory counts in all 3 of our warehouses, including incoming shipment ETAs and branch transfers



SCAN HERE to sign up!







Start earning Rewards today! Scan the QR code or visit

www.csc-led.com/rewards



Log In

Sign in to our website.



Upload **Packing Slip**

Use your mobile device to quickly take a picture of your packing slip or invoice, and upload it.



Earn Points

Earn points on **CSC LED products** purchased from your preferred electrical wholesaler.



Gain Rewards

Within your account, go to the **CSC LED rewards** shop and cash in your points for gift cards and more.



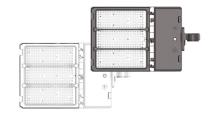
Flood / Area Lights

FL05 Series

NEW!







FLEX Series Flood / Area Lights

The successor to our best-selling FL04B Concorde series Flood / Area Lights! Power and colour selectable, available in bronze, black, and white*. A variety of accessories available including easy field interchangeable optics (sold separately). Photocell and sensor ready.



Watts	Selectable (60W/80W/100W), (100W/125W/150W)*, (180W/210W/240W), (260W/280W/300W)*, (350W/400W/450W)
Voltage	120-347V
CCT	Selectable (30K/40K/50K)
DLC	Premium
Lumens	8825-40953 lm

Choose Your Mount!

Available in Bronze, Black, White (sold separately)











Multi Mount Pole Mount

FL04B Series

CLEARANCE



Available in: Bronze, White*

Concorde Series

Quick-release, hinged access cover for control compartment. Pre-wired for optional motion sensor (sold separately).



FL04 Series CLEARANCE



Available in: Bronze

Concorde Series

Complete with trunnion mount. Type III optics come standard (Type V available).



FL02 Series

CLEARANCE



Available in: White

Streamline Series

Ideal for landscape lighting, architectural flood lighting, and interior wall washing.



Watts	20W
Voltage	120-277V
CCT	40K
Lumens	2370 lm

Flood / Area Lights

FLM02 Series



Available in: Bronze

Mini Flood Lights

Ideal for landscaping, patio and security lighting, building facades, signs, and more.



Watts	15W*, Selectable (15W/20W/30W), (20W/30W/50W), (55W/70W/80W)
Voltage	120-277V*, 120-347V
CCT	40K*, Selectable (30K/40K/50K)
DLC	Premium
Lumens	1856-11270 lm

SP01B Series



Available in: Black

Sports Stadium Lights

Now available in more wattages and 120-347V! Complete with Yoke Mount.



Watts	500W, 750W, 1000W
Voltage	120-347V
CCT	50K
DLC	Premium
Lumens	69937-148772 lm

FLM Series

WHILE SUPPLIES LAST



Available in: Bronze

Mini Flood Lights

Watts Voltage

CCT

DLC

Ideal for landscaping, patios, security lighting, signs, and more. Features a built-in photocell.

15W*, 30W

120-277V

Lumens | 1603-4141 lm





PTA02 Series

Available in: Bronze

Pole Top Area Lights

NEW MODELS

Suitable for use with up to 3" OD poles and complete with a high efficiency Type V optic lens.



Watts	35W, 55W, 75W, 100W, 150W
Voltage	120-277V, 120-347V
CCT	Selectable (30K/40K/50K)
DLC	Premium
Lumens	4174-18747 lm

Downlights

40K*, Selectable (30K/40K/50K)

Premium (30W), Standard (15W)

CDL02 Series

WHILE SUPPLIES LAST











Achieve your custom look by choosing from our 5 reflector options

Available in: Silver

CDL02 Series Commercial Downlights

Energy Star rated with 0-10V dimming and a built-in junction box. All models feature 120-347V universal driver with 4kV surge protection. Reflectors required for installation and are sold separately.



(30K/35K/40K)* 1050-3000 lm Lumens

Accessories (Sold Separately):

- 4" Round Reflector, 4" Square Reflector,
- 4" Round Wall Wash Reflector,
- 6" Round Reflector, 8" Round Reflector



Hazloc / Explosion-Proof

EXPL Series



Available in: Orange

Linear Explosion-Proof

C1, D2, (Groups A, B, C, D), UL844, UL1598, UL8750. Yoke Mount sold separately.



Watts	40W, 80W
Voltage	120-277V
CCT	50K
Length	2', 4'
Lumens	5881-11202 lm

EXPR Series



Available in: Orange

Round Explosion-Proof

C1, D2, (Groups A, B, C, D), UL844, UL1598, UL8750. Complete with Yoke Mount.



Watts	60W, 100W, 150W
Voltage	120-277V
CCT	50K
Beam	110°
Lumens	8870-23834 lm

Lamps

CES Series

CLEARANCE



Available in: White

Hazloc / Explosion-Proof

cUL 8750 rated for Class 1. Div 2 groups A, B, C, D. Instant on with no warm-up time.



Watts	100W
Voltage	120-277V
CCT	50K
Lumens	11826 lm

CHECK OUT

Our Youtube Channel





Explore our Youtube Channel where you'll discover an array of informational content, including insightful product videos, unboxing experiences, an exclusive peek into our state-of-the-art Mobile Showroom, and much more!

High Bays

HB8 Series

NEW!







HB7C Series

WHILE SUPPLIES LAST



Available in: Black, White*3

HB8 Series High Bays

Watts

Voltage

CCT

DLC

Lumens

The successor to our best-selling HB7C High Bays! Now power and colour selectable, with select models available in white. Our shatterproof polycarbonate optics meet/exceed DLC 5.1 glare standards. Instant start and 0-10V dimmable.

(200W/220W/240W)**, (240W/270W/300W)*

120-277V*, 120-347V, 277-480V*

Selectable (30K/40K/50K)

Selectable (60W/80W/100W), (100W/120W/150W)**,



HB7C Series High Bays

Available in: Black

Our shatterproof polycarbonate optics meet DLC 5.1 glare standards. Variety of accessories available.



Watts	100W, 150W, 200W, 240W, 300W*
Voltage	120-277V, 120-347V, 277-480V*
CCT	40K, 50K
DLC	Premium
Lumens	14398-40684 lm

A variety of accessories sold separately

Premium

9172-46362 lm















LHB04 Series

NEW!





LHB03 Series

WHILE SUPPLIES LAST



Available in: White

LHB04 Series Linear High Bays

The successor to our best-selling LHB03 Linear High Bays, now power and colour selectable! Ideal for warehouses, factories, workshops, and more. An energy efficient replacement for traditional fluorescent fixtures and HID high bays.



Linear High Bays

Available in: White

With shatterproof polycarbonate optics that meet DLC 5.1 glare standards. Mounting hooks included.



Watts	110W, 220W
Voltage	120-347V
CCT	40K
DLC	Premium
Lumens	14813-41148 lm

Watts	Selectable (70W/90W/110W), (110W/130W/150W), (180W/200W/220W), (255W/275W/295W)
Voltage	120-347V
CCT	Selectable (35K/40K/50K)
DLC	Premium
Lumens	10318-46571 lm

Panels / Troffers

PLP Series



Available in: White

PLP Series Panel Lights

These DLC Premium panel lights are colour selectable and power selectable.



Watts	Selectable (20W/30W/40W, (30W/40W/50W)
Voltage	120-347V
CCT	Selectable (30K/35K/40K)
Size	1'x4', 2'x2', 2'x4'
DLC	Premium
Lumens	2606-6478 lm

PLS Series





PLS Series Panel Lights

High performance, light-weight luminaires suitable for lay-in, surface, or pendant mounting. Ideal for use in schools, health care applications, offices, retail spaces, and more. Power selectable and 0-10V dimmable.



Watts	Selectable (20W/30W/40W), (30W/40W/50W)
Voltage	120-277V*, 120-347V
CCT	40K*, Selectable (35K/40K/50K)
Size	1'x4', 2'x2', 2'x4'
DLC	Premium, Standard (40K, 120-277V)
Lumens	2646-5909 lm

"We have been using the PLP series and the feedback has been nothing but spectacular. This product line covers every option all in one unit."

- Verified purchaser



VOL Series



Power selectable models meet/exceed DLC 5.1 glare standards for increased visual comfort

Available in: White

VOL Series Volumetric Troffers

Ideal for commercial lighting areas such as offices, retail spaces, hallways, healthcare applications, and more. Rigid steel frame mounts to any T-Bar ceiling. Now available in power selectable and colour selectable models.



Watts	30W, 40W, Selectable* (20W/30W/40W), (30W/35W/40W)
Voltage	120-347V
CCT	35K, 40K, Selectable* (30K/35K/40K)
Size	1'x4', 2'x2', 2'x4'
DLC	Standard (VOL22-40W-3P-3CCT-UD), Premium (VOL24-40W-3P-3CCT-UD)
Lumens	2760-5190 lm

Canopy Lights

GCL01 Series



Available in: White

Garage Canopy Lights

Horizontal light dispersion for maximum uniform coverage. Optional motion sensor available (sold separately).



Watts	45W, 75W
Voltage	120-347V
CCT	40K
Beam	170°
DLC	Premium
Lumens	5958-9558 lm

CP03 Series



Available in: White

CP03 Series Canopy Lights

Power and colour selectable with a dropped lens for improved beam angle.



Watts	Selectable (20W/30W/40W, (40W/60W/75W)
Voltage	120-347V
CCT	Selectable (30K/40K/50K)
Beam	110°
Lumens	2892-9414 lm

See what our customers are saying about us!

"I love the quick response when I send an inquiry!"

- January 2024 Review



"CSC LED products have been great. Customers love the quality of the fixtures!"

- February 2024 Review



"Clear and concise product instructions, plus a great web layout and order procedure!"

- February 2024 Review



Cylinders

WCYL Series



Available in: Black

WCYL Series Wall Cylinders

The RGBW model boasts 16 colours and 5 operating modes. Direct and Direct / Indirect models available.



Watts	30W*, Selectable (7W/10W/15W), (10W/20W/30W)
Voltage	120-277V*, 120-347V
CCT	Selectable (30K/40K/50K), RGBW*
Lumens	739-3203 lm

CYL Series





Available in: Black, White

NEW!

CYL Series Cylinder Lights

Power and colour selectable. Pendant Mount Kit available (sold separately).



	Watts	Selectable (21W/28W/35W)
	Voltage	120-347V
	CCT	Selectable (27K/30K/35K/40K)
	Beam	30° / 40° / 50° / 60°
	Lumens	3476 lm

"I love being able to see a picture of the product, available inventory, pricing, and spec sheets all on the same page!"

- March 2024 Review



"Always friendly staff that help when needed!"

- April 2024 Review



"Pricing is always good, and very competitive with other manufactures"

- May 2024 Review



Vapour Proofs

VT Series

NEW MODELS!



Available in: White / Grey

NEMA 4X Vapour Tights

IP66 or IP67, NEMA 4X, and IK10 rated. Power selectable and colour selectable options available. Ideal for parking garages, car washes, industrial applications, food processing plants, paint shops, and other harsh environments.



Watts	100W, 150W, Selectable (15W/20W/25W), (20W/28W/35W), (30W/45W/60W), (65W/75W/90W/110W), (150W/175W/200W)
Voltage	120-347V
CCT	Selectable (35K/40K/50K)
DLC	Premium
Length	2', 4', 8'
Lumens	2283-30950 lm

Security / Work Lights

TWL Series





Available in: Orange

Temporary Work Light

Ideal for subway construction, factory/residential renovations, docks, and more.



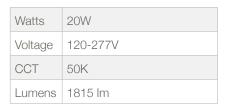
SS Series



Available in: Black, White

SS Series Security Lights

Swivel arms allow for directional light. Includes 180° motion detection and 3 operating modes.



T-Grid

T-Grid Series

CLEARANCE



Available in: Silver

T-Grid Integrated Luminaires

Seamless integration into suspended ceilings allows you to create unique lighting designs.



Watts	10W, 20W
Voltage	120-277V
CCT	35K, 40K
Length	2', 4'
Lumens	1300-2600 lm

Strip Lights

AL Series



Available in: Black, White

Watts

Voltage

CCT

Length

Lumens

AL Series Architectural Linear Strips

20W, 40W, 80W

120-347V

2', 4', 8'

2100-9263 lm

Elevate your space by creating your own custom lighting design. Available in direct and direct/indirect models, black and white finishes, and in three different lengths. A variety of accessories available to meet your projects needs.



回线系统

WR1 Wrap Fixture	
Ideal for commercial and	
industrial applications. Surface	300 A
or pendant mount ready.	

Available in: White

WR1 Series

Watts	35W
Voltage	120-277V
CCT	40K
DLC	Standard
Lumens	4300 lm

AL Backlit Connectors

Available in black and white



Selectable (30K/35K/40K)















WR2 Series



Available in: White

WR2 Wrap Fixture

CSC LED's most versatile wrap fixture that meets or exceeds all commercial specifications.



Watts	Selectable (24W/27W/30W/35W)
Voltage	120-347V
CCT	Selectable (35K/40K/50K)
DLC	Premium
Lumens	5100 lm

ST Series



Designed for a quick and easy installation by opening and closing without the use of tools

Available in: White

Colour Selectable Linear Strip Lights

Ideal for shops, cove lighting, and general area lighting. Available in multiple lengths with the 4' and 8' models being power selectable. Plug & Play row mounting kits available for 4' and 8' models (sold separately).



Watts	20W, Selectable (20W/30W/40W) or (50W/60W/70W)
Voltage	120-347V
CCT	Selectable (35K/40K/50K)
DLC	Premium
Length	2', 4', 8'
Lumens	2638-10199 lm

Bollards

BL01 Series



Available in: Black

BL01 Series Bollards

Bases available in three different heights: 19", 35", 42". Visor available (sold separately).



Watts	Selectable 14W (Field Adjustable to 25%, 50%, 75%, 100%)
Voltage	120-347V
CCT	Selectable (30K/40K/50K)
Lumens	1680 lm

CWP05 Series

NEW!



Available in: Bronze

CWP05 Series Wall Packs

Now with power selectable options! Ideal for any outdoor general purpose lighting.



Watts	Selectable (20W/30W/40W), (30W/40W/60W), (45W/60W/80W), (80W/100W/120W)
Voltage	120-347V
CCT	Selectable (30K/40K/50K)
DLC	Premium
Lumens	3054-17966 lm

Wall Packs

KWP Series

NEW!



Available in: Bronze, Black, White

Keystone Series Wall Packs

A sleek, modern alternative to classic wall packs with a built-in photocell. Retrofitting made simple and easy.



Watts	Selectable (20W/30W/40W), (40W/60W/80W), (80W/100W/120W)
Voltage	120-347V
CCT	Selectable (30K/40K/50K)
Lumens	3649-20914 lm

CWP04 Series

WHILE SUPPLIES LAST



Available in: Bronze

CWP04 Series Wall Packs

Ideal for entryway and exterior security lighting, with easy installation and maintenance.



Watts	40W, 80W, 120W
Voltage	120-347V
CCT	Selectable (30K/40K/50K)
DLC	Premium
Lumens	5623-16942 lm

CWPS Series

NEW ACCESSORIES!



Available in: Bronze

Slim Classic Wall Packs

Power and colour selectable. New slim, streamlined design with quick and easy installation.



Watts	Selectable (20W/30W/40W), (40W/60W/80W), (80W/100W/120W)
Voltage	120-347V
CCT	Selectable (30K/40K/50K)
DLC	Premium
Lumens	2986-16420 lm

CWP03 Series

CLEARANCE



Available in: Bronze

CWP03 Series Wall Packs

Ideal for exterior and entryway lighting. Features a durable die-cast aluminum body with a bronze finish.



Watts	40W, 60W, 80W, 120W
Voltage	277-480V
CCT	40K, 50K
Lumens	5587-17113 lm

"These wall packs are phenomenal! They're super bright. We will use them again."

- Verified Purchaser

Wall Packs

AWP04 Series



Available in: Bronze

Architectural Wall Packs

Ideal for building entrances, multi-use facilities, apartment buildings, schools, and more.



Watts	Selectable (10W/20W/30W/40W), (50W/60W/70W/80W), (60W/80W/100W/120W)*
Voltage	120-347V
CCT	40K*, Selectable (30K/40K/50K)
DLC	Premium
Lumens	5059-15960 lm

MWP04 Series





Available in: Bronze, Black

Mini Wall Packs

Ideal for security lighting, commercial entrances, stairways, perimeter areas, and more.



Watts	Selectable (10W/15W/20W)
Voltage	120-347V
CCT	Selectable (30K/40K/50K)
DLC	Premium
Lumens	1322-2749 lm

AWP03 Series

WHILE SUPPLIES LAST



Available in: Bronze

Architectural Wall Packs

Versatile wall pack with a slim profile that fits almost any outdoor lighting application.



Watts	40W, 120W*
Voltage	120-277V, 120-347V*
CCT	40K
DLC	Premium
Lumens	5155-15701 lm

"Easy installation, adjustable head, covers all voltages. Great product!"

- Verified Purchaser

RWP02 Series

WHILE SUPPLIES LAST



Available in: Black

Rotatable Wall Packs

Use as an uplight, downlight, or flood light with the two 270° rotatable modules.



Watts	40W, 60W, 80W
Voltage	120-277V
CCT	Selectable (30K/40K/50K)
DLC	Premium
Lumens	5077-9268 lm

DWS Series

WHILE SUPPLIES LAST





Available in: Bronze, Black

Decorative Wall Sconces

Choose from 3 covers to create your custom look. Suitable for indoor or outdoor applications.



Watts	15W
Voltage	120-277V
CCT	30K, 40K
Lumens	1300 lm





DWS-C1

DWS-C2

WPX Series

WHILE SUPPLIES LAST



Available in: Black, White

WPX Wall Packs

Ideal for outdoor wall-mount applications such as commercial, industrial, or hospitality buildings.



Watts	30W, 50W, 80W, 120W
Voltage	120-347V
CCT	Selectable (30K/40K/50K)
DLC	Premium
Lumens	3764-14499 lm

DISTRIBUTORS

Contact your regional sales agency to learn more about our products and services

ELECTRICIANS

Contact your regional sales agency to find your nearest electrical wholesaler

Sales Agencies Representing CSC LED Across Canada

BC Sales Agency



www.kenwattassoc.com (604) 576 - 2838 info@kenwattassoc.com

AB/SK Sales Agency



www.sensibleadaptive.com (403) 869 - 8252 krista.sherven@sensibleadaptive.com

MB Sales Agency



www.tmcsales.ca (204) 837 - 5036 orders@tmcsales.ca

ON Sales Agency



www.roneymk.com (905) 595 - 1344 sales@roneymk.com

QC Sales Agency



www.agencericard.com (514) 838 - 5625 info@agencericard.com

NL Sales Agency

RWM Enterprises Ltd.

Bob Myers, *P.Tech, LC* (709) 682 - 4012 bmyersptech@bellaliant.com

Maritimes Sales Agency



www.catalystsales.ca (902) 266 - 3899 info@catalystsales.ca

Follow Us on Social Media

Instagram
@cscledcorp



Facebook @CSC LED



LinkedIn @CSC LED





Our Vision is to be the best and most reliable business partner your company has

Our mission is to support our business partners in the industrial and commercial construction sector with persistent communication and collaboration.

CSC LED, formerly known as Earth-line SSL, has been in the LED business since 2005. We partner with our electrical wholesale customers and provide affordable and reliable LED products that are made with only the best LED chips, drivers, and thermal management.

What makes us different from our competitors?

 We understand the business from the perspective of all parties involved distributors, sales representatives, electricians, contractors, etc.

We have a diverse team of professionals on staff who understand and have experience in the industry and are therefore able to provide our customers with the best products, service, and support.

 We partner with our customers to ensure a mutually beneficial relationship.

We provide back-end tools and support to make our wholesale customer's jobs easier, including online access to pricing and inventory levels 24/7.

• We have been in the industry for over 18 years.

We have outlasted our warranties - not many of our competitors can boast this!

What's different about our products?

- Tier 1 quality products at competitive price points.
- Our products use the same LED light engines, the same quality drivers, and the same castings and powder coat finishes as many of the higher priced products in the marketplace.

High quality products, competitive prices, and great customer service!

• CSCLED

FL05-100W-3P-3CCT-UD-BZ

"COMPACT AND UNIVERSAL!"





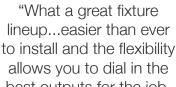
"Amazing new model! It's multi voltage, wattage, and CCT, and available in white, black, or bronze. Stocking this product is an easy choice!"

-Verified purchaser

LHB04-295W-3P-3CCT-UD-WH

"DIAL IT IN!"





best outputs for the job. Managing expectations just got easier."

-Verified purchaser

AL4-DI-40W-3CCT-UD

"GREAT LOOK!"





"These fixtures provide a really great look and elevate your lighting to the next level. Great for showrooms!"

-Verified purchaser

Share Your Experience!

We value your opinion! Have you recently experienced our products or services? We'd love to hear about it. Your feedback helps us improve and ensures we continue to meet your needs.

BC WAREHOUSE

1140-2375 Fremont St Port Coquitlam, BC V3B 0N9 (778) 730-0448

AB WAREHOUSE

13-2355 52 Ave SE Calgary, AB T2C 4X7 (403) 907-0212

ON HEAD OFFICE

8-540 Jamieson Pkwy Cambridge, ON N3G 0G5 (519) 880-9833

Contractors: Please contact your preferred electrical wholesaler for more information and to place your order

The information provided in our print catalogues and on our website have been gathered and assembled with every effort made to verify the accuracy of the content; however, mistakes can happen. The information in this document is subject to change without notice.

If you have any questions or comments, please reach out to us at marketing@csc-led.com

Version: June 2024